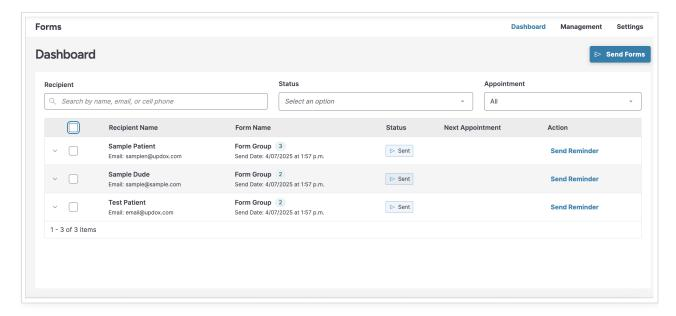
Removing a Form Assignment

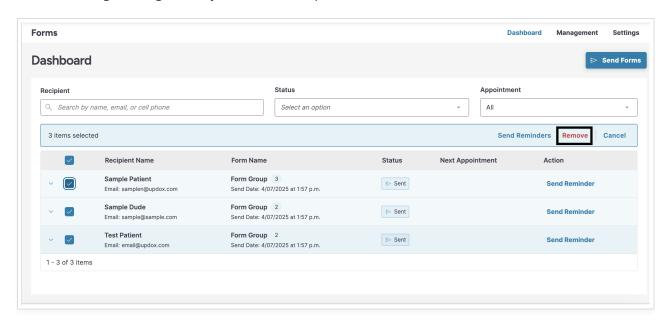
Last Modified on 04/21/2025 8:49 am EDT

You can easily remove form assignments from the Form Dashboard.

1. Starting on the main dashboard page, select the assignment(s) you want to remove by checking the box at the beginning of the row.

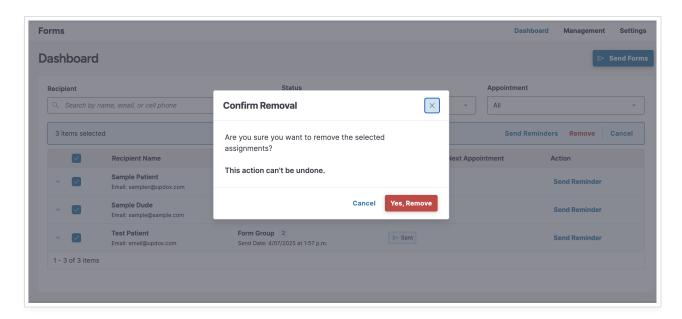


2. After selecting the assignments, you will have the option to remove them in the toolbar.



3. Next, confirm the removal of the assignments. This action cannot be undone.

Keep in mind that this action does not cancel the form assignment, it only removes them from the dashboard. The forms can still be submitted.



4. You will see a success message confirming the removal of the assignment(s).

